

Investigating the response to doubling the CCN concentration in ICON LEM simulations

Fast cloud adjustments to aerosols (S1)

Montserrat Costa Surós, Odran Sourdeval,

Manuel Baumgartner, Pooja Verma, Christa Engler, Juha Tonttila, Holger Baars, Peter Spichtinger, Ulrike Burkhardt, Ina Tegen, Corinna Hoose, Patric Seifert, Jürgen Fischer, Cintia Carbajal Henken, Susanne Crewell, Johannes Quaas

Munich, 13th February 2017





Motivation S1

Investigate key uncertainty in climate predictions: cloud adjustments to anthropogenic aerosol emissions implying an effective radiative forcing from -1.3 to 0 Wm⁻²

- Perform sensitivity studies with different aerosol concentrations using the high resolution cloud resolving model (ICON-LEM)
 - → P1 on Cloud Condensation Nuclei (CCN) and Ice nucleating particles (INP)
- ✓ Improve representation of relevant processes (activation, contrails) in ICON-LEM
 → P2
- ▼ Evaluate simulations using supersite and satellite observations
 → P3
- Detect and attribute the simulated cloud adjustments



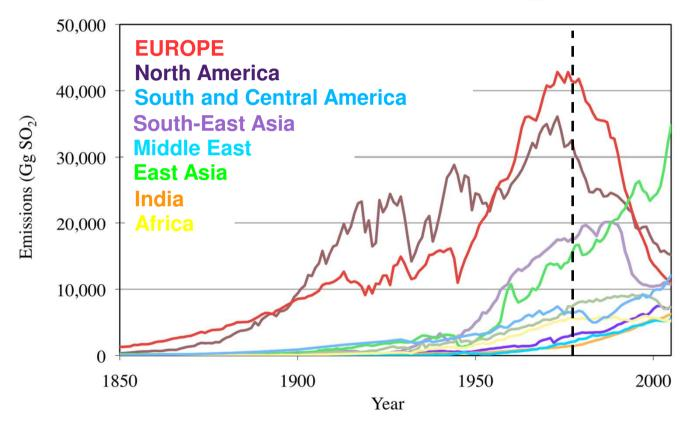
S1 Poster presentations

- ▼ P1: "Improving the representation of aerosols and mixed-phase clouds in ICON-LEM" (Engler et al.)
- P2: "Cloud scheme and contrails cirrus" (Verma and Baumgartner)
- ▼ P3: "Statistical analyses of remote sensing data" (Baars et al.)





Global Anthropogenic SO₂ Emissions




First test:
Assume 50%
CCN reduction
from 1980's
compared to
today

Smith et al. (2011), Atmos. Chem. Phys.



First assessment of cloud adjustments

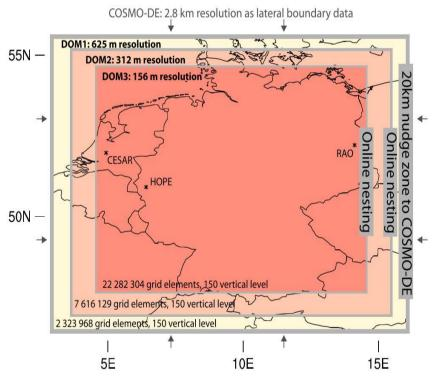
- Use sensitivity runs with ICON-LEM for May 2, 2013 with current (control) and doubled CCN concentration (perturbed)
- Study the aerosol effects to clouds and precipitation



Heinze et al. (2017), Q.J.R. Meteorol. Soc.



ICON-LEM simulations



Heinze et al. (2017), Q.J.R. Meteorol. Soc

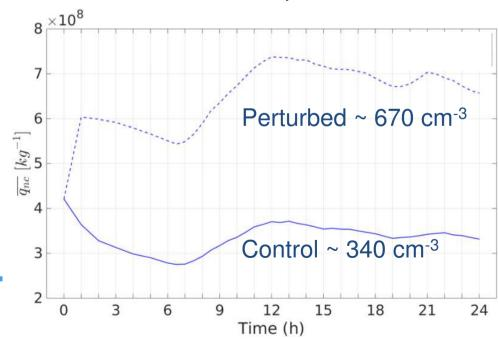
- Horizontal resolution: 156m
- Two-moment mixed-phase bulk microphysical parametrization of Seifert and Beheng
- 2d variables: radiative fluxes, liquid water path (LWP), etc.
 - 10 min
 - Original spatial grid
- 3d variables: temperature, specific hydrometeor contents, etc.
 - 30 min (daytime), 1 h (nightime)
 - Sampled every 4.8 km



CCN representation

- Parametrization of CCN profile as function of pressure and vertical velocity derived in Phase I by Tegen & Hoose
- Assumed to be constant in time and space
- Perturbed run with doubled CCN compared to control run

Cloud droplet number concentration (QNC)






Challenge

- ▼ Detection of small signal imposed on complex cloud microphysics
- First description of differences in cloud related parameters

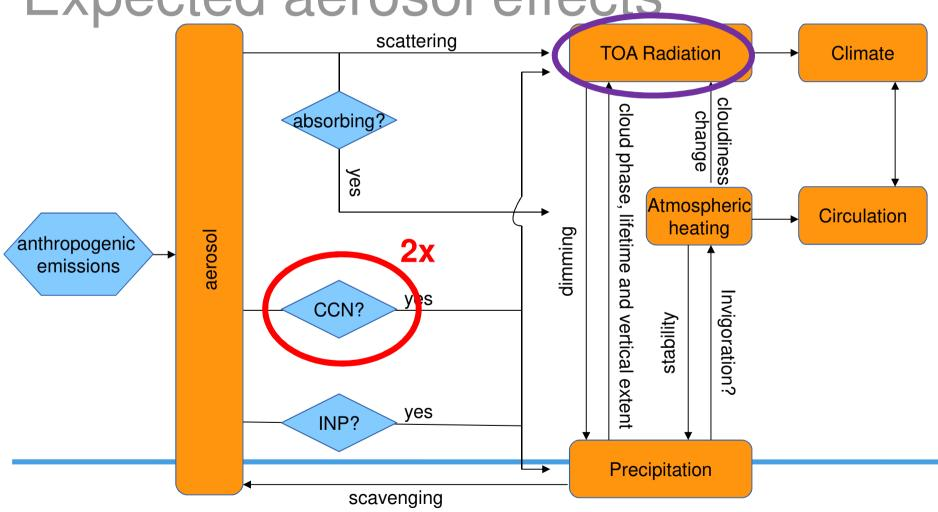
Liquid water path

Longitude





Expected aerosol effects

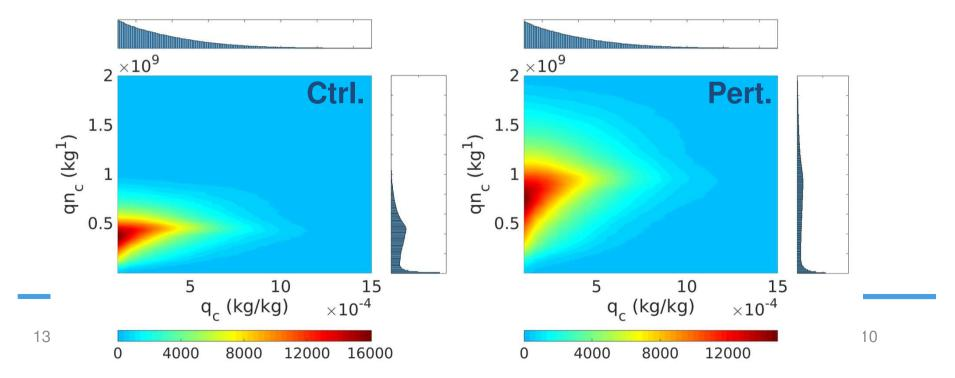




Cloud albedo effect

- More CCN should lead to more frequent but smaller cloud droplets (for a constant liquid water content).
- Findings:
 - Cloud number concentration (qnc) doubled
 - Specific cloud water content (qc) almost the same

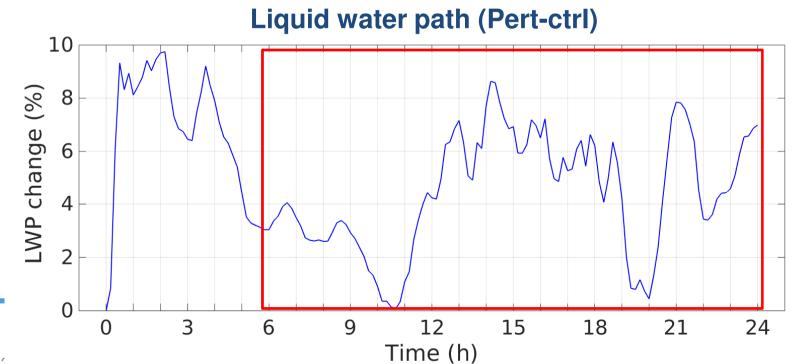
Smaller droplets





Cloud liquid path response

- How much the liquid water path change?
- Perturbed run shows LWP increase of about 5%.



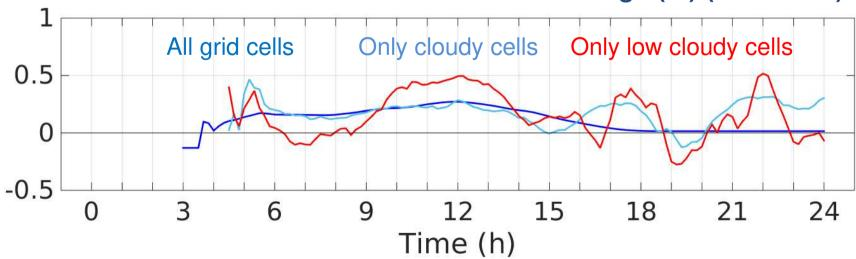
13



Cloud albedo effect

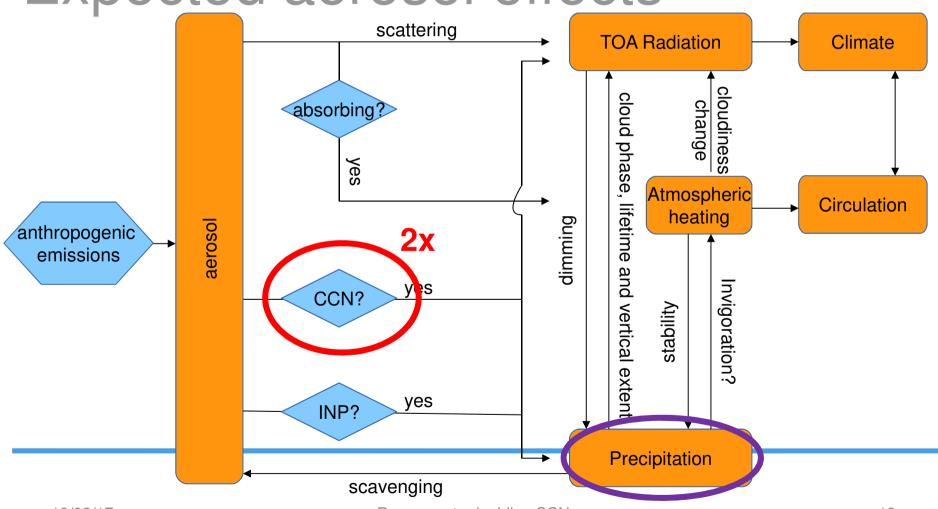
- More small droplets would produce more cloud reflection leading to a decrease in the net solar radiation at the top of the atmosphere.
- Only very minor changes in net solar radiation at TOA are found:
 - All grid points: +0.04 Wm⁻²
 - Only grid points with low level clouds: -0.15 Wm⁻²

Accumulated net solar radiation at TOA change (%) (Pert - Ctrl)





Expected aerosol effects



Response to doubling CCN

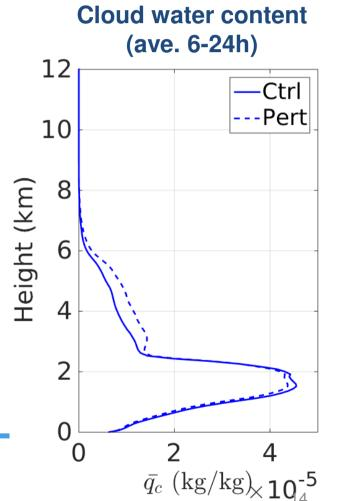


Effects on precipitation

- With smaller cloud particles collisioncoalescence should be reduced
 - → Rainfall suppression
 - → Increased cloud water content

Findings:

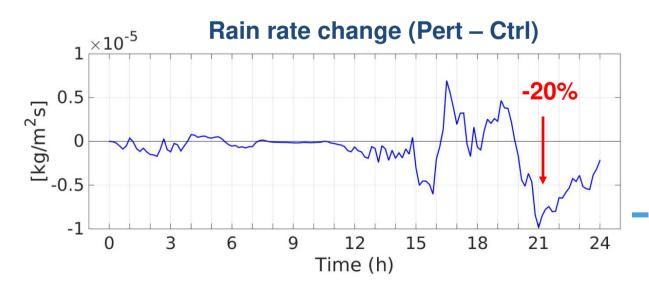
- More (supercooled) liquid water at higher altitudes.
- Less liquid water present in lower levels.



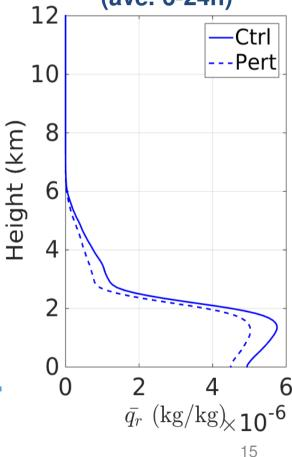


Effects to precipitation

- Surface precipitation started to occur around noon, peaking at 17 UTC
- Findings:
 - Overall reduction of vertical rain profile
 - Accumulated rain rate reduced by 4.4%



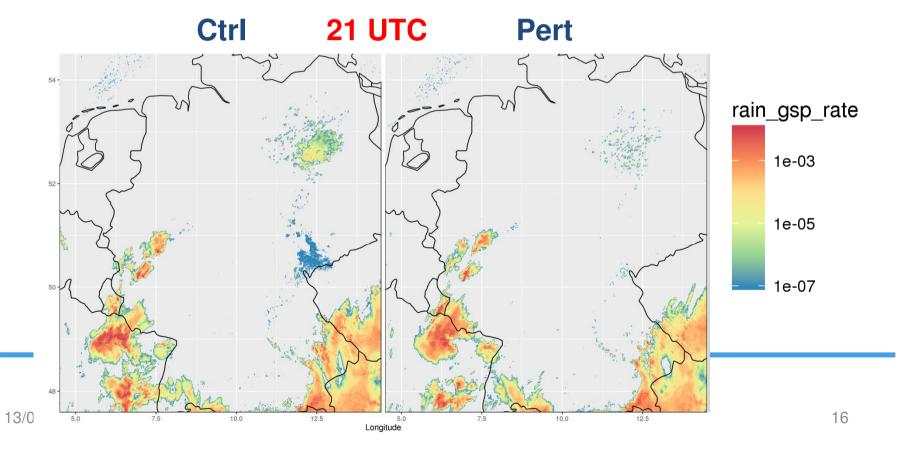
Specific rain content (ave. 6-24h)





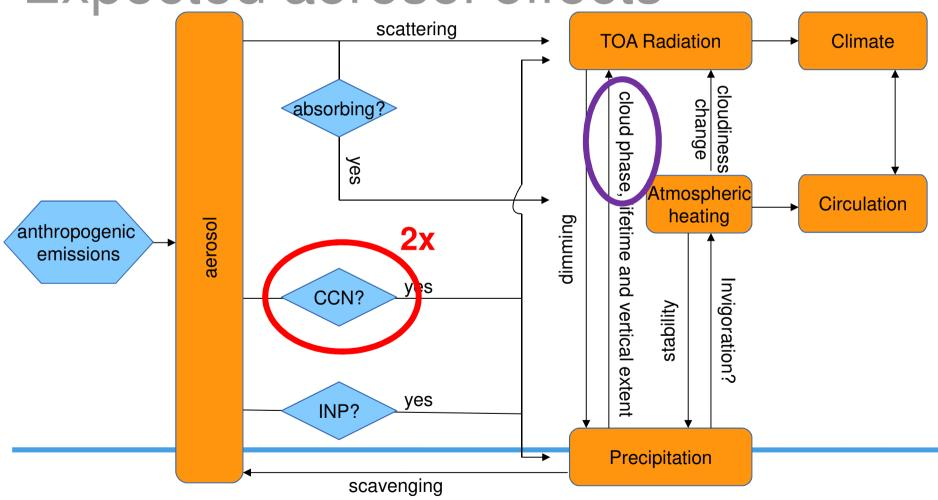
Effects to precipitation

- ▼ Little change in precipitation pattern
- Overall reduction in rainfall rate





Expected aerosol effects

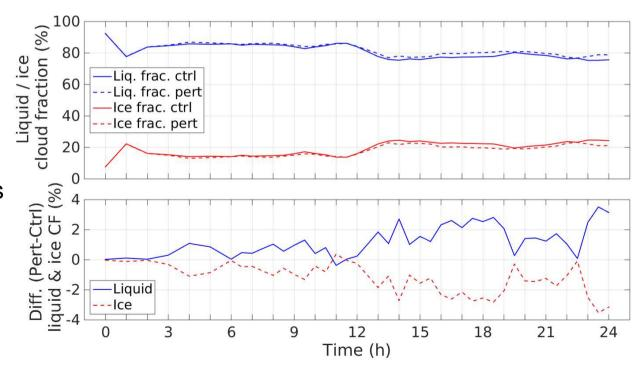




Cloud phase

- Smaller cloud droplets can delay the onset of freezing.
- With the onset of convection around noon, 10% (8%) of liquid phase is converted to ice phase in the control (perturbed) run.

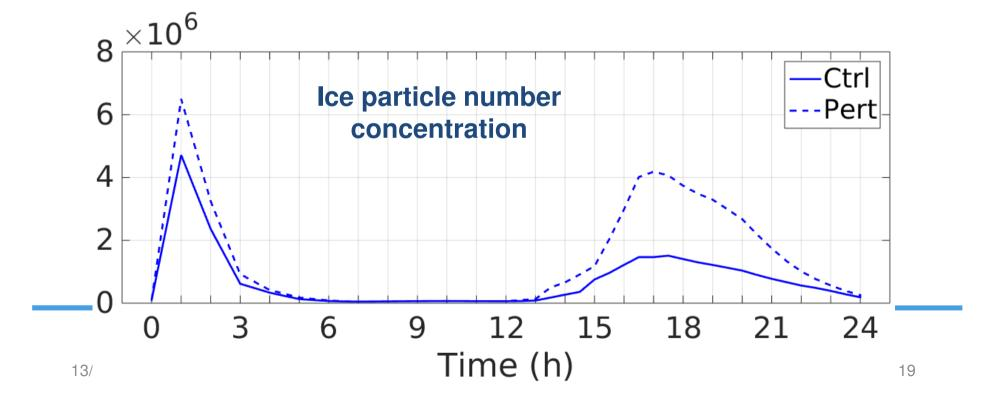
Only mixed phase clouds





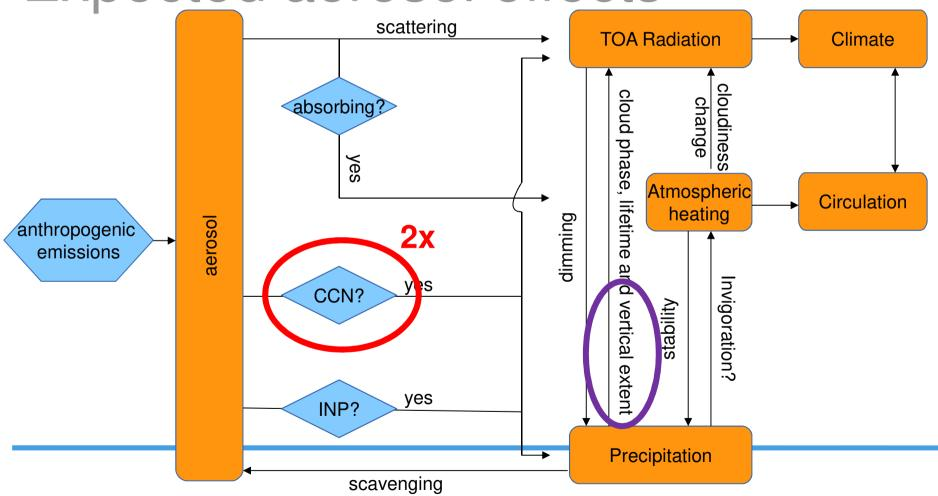
Cloud phase

- Increase in ice particle number concentration can be explained by homogeneous freezing.
- Ice water path is increased by 11.8%.





Expected aerosol effects





Vertical extent

- With the suppression of precipitation clouds might rise higher
- Findings:
 - ▼ Cloud base (top) pressure decreased by 0.6% (0.7%). Equivalent to approx. 65 m higher cloud top and base.
 - During strongest period of convection development (13-17h) clouds have slightly largest thickness.





Summary

Variable	Control	Perturbed	Change (%)
Mean cloud cover (%)	84.8	85.2	+ 0.4
Cloud droplet no. concentration [kg ⁻¹]	3.4 x 10 ⁸	6.7x10 ⁸	+ 97
Water vapor path [kg m ⁻²]	18.40	18.42	+ 0.16
Liquid water path [kg m ⁻²]	0.15	0.16	+ 4.8
Ice water path [kg m ⁻²]	0.03	0.04	+ 11.8
Acc. mean rain rate [kg m ⁻²]	3.5 x 10 ⁻³	3.3 x 10 ⁻³	- 4.4
Cloud base pressure [hPa]	782,4	777,5	- 0.62
Cloud top pressure [hPa]	739.4	734.3	- 0.69



Conclusions

- ICON model simulations provide useful tool for detecting and studying aerosol effects in clouds and precipitation.
- First indication of aerosol effects due to doubled CCN:
 - Cloud-albedo effect: more cloud droplets, slightly increased
 LWP but negligible changes in solar radiation
 - Effects on precipitation: reduced rain water and suppressed rain specifically at onset and towards the end of convection.
 - Cloud phase: increased ice particles and ice water path.
 Decreased ice fraction at the expense of liquid fraction in mixed-phase clouds.
 - Vertical extent: slightly higher cloud tops and bases.



Conclusions

- Cloudance of the control of the cont ▼ ICON model simulations provide useful tor?
- - Lis, slightly increased
 - ر ced rain water and suppressed and towards the end of convection.
 - fraction at the expense of liquid fraction in mixed-plase clouds.
 - Vertical extent: slightly higher cloud tops and bases.



Outlook

- Investigate more dates to increase the robustness of the results.
- Perform more ICON-LEM runs using realistic spatio-temporal variations in CCN/INP.
- Use general circulation models for estimation of global effects.
- Use improved metrics to investigate aerosol effects and further variables, e.g. cloud lifetime using clouds tracking, stability, extreme values.
- Define/identify candidate observables and observing strategies sensitive to cloud aerosol effects.



On behalf of S1 team: Thank you for your attention!

